



# **List of Business**

## **User Guide(Secure Login)**

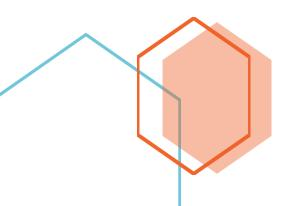
### Version 1.0

Document ID; NeVA/CMS/LOB/UG/1.0

### **Central Project Management Unit**

National eVidhan Application

Ministry of Parliamentary Affairs 109, Parliament House, New Delhi-110001







#### ABSTRACT

Digital Legislature is defined as the use of ICTs in legislative institutions across the country, whether in Union/State with the objective of enhancing and strengthening their core functions and operations which helps in strengthening the interaction between the members of Legislative Houses (Parliament or Legislative Houses) and the citizens.

In this direction, NeVA( National e-Vidhan Application ) is a noble initiative of the Government of India under the Digital India Programmeinvolving a multi-pronged approach to cater to the requirements of the various sections of the Government and the Legislatures all across the country and facilitating the close coordination among them on the single platform.

NeVA is a web based cum mobile based application which is compatible for both the android as well as the iOS platforms. It is an integrated platform consisting of the various modules performing specific roles for facilitating the Digital House Business functions. These modules comprises the question and notices submission by the members, Reply submission by the Department section, Creation of the master data and the public site settings through the Admin and the Super Admin, Drafting of the Bills by the Department, management of the committee functions by the respective section, Preparation of Verbatime by the Reporters etc.

The need to develop this application arose from the very fact that the current functioning of the legislatures is being performed manually in various departments leading to the latency in the overall functioning of the Legislative House Business. In the dire need to transform the work of the legislatures, the NeVAapplication serves to the fullest, all the requirements of legislatures ,the government departments and the other organs.

These various modules are interlinked with each other in such a way that functioning of one depends on the other. The tasks performed by the different modules can be seen on the public site of the respective legislatures in the form of the laid documents.

In this way the application is useful for the various stakeholders like Members, Ministers, Legislative Secretariats, Government Departments, LOB section, Committees, Table office etc.

With this application the members and the other stakeholders can work in an integrated manner on the same platform and also have the access to the information through the mobile and the web application.it is helpful for the citizens also who will come to know about the working of the legislatures all across India and stay informed thereby strengthening the democracy.

### **Table of Contents**

Intr	oduction	5
Site	Login Page	5
1.	Creation of Complete agenda with all legislative document	7
1.1	List of business Creation	7
1.2	List of Pending LOB	. 12
1.3	Submitted "List of Business" list	. 13
2.	Online Approval by Secretary	. 14
3.	Digital laying of Document	. 16
3.1	Paper Laid in House	. 16
3.2	Transfer Files for House	. 18
4.	Access to agenda on the public site as well as on mobile application	. 19
4.1	Public site overview for List of Business	. 19
4.2	Mobile Application Overview for List of Business	. 21
5.	Publishing of document after the Document is laid in the House	. 24

### **Table of Figures**

Figure 1: Displaying the Login form page	5
Figure 2: The screenshot displaying the LOB portal	6
Figure 3: Form to create the LOB	
Figure 4: Selection of the session date of a particular LOB	8
Figure 5: Selection of the Event Types in the creation of LOB	9
Figure 6: Selecting the serial No. 1 of a particular event	
Figure 7: Selection of Serial No. 2 for an event1	0
Figure 8: Display of the event result in the list beneath the page	0
Figure 9: Attachment of the document pertaining to the event1	1
Figure 10: Clicking on the Save button to save the particular event	2
Figure 11: Displaying the details of the LOB in the pending list tab	3
Figure 12 Clicking on the submit icon to send the LOB to the Secretary's tab	3
Figure 13: List showing the details of the LOB submitted in the submitted tab14	4
Figure 14: List of the submitted LOBs to be approved by the Secretary in the Secretary Login 14	4
Figure 15: Icon to approve the LOB listed in the Secretary's login	5
Figure 16: Icon to return the LOB back to the LOB login by the Secretary	5
Figure 17: Icon for the generation of the LOB eBook1	
Figure 18: Selection of the laying date to show the Paper laid list in the Admin portal	
Figure 19: Tick the check boxes to show the respective events for the selected date 1	7
Figure 20: Transferring of the files of the particular session date to enable the display of the laying	
documents of that session date1	-
Figure 21: Click on the button to transfer the files to the House for display in the public domain 1	9
Figure 22: Public site to display the House Business for the particular day of the session	
Figure 23: Display of LOB in the public portal in the format of the events list	
Figure 24: Home page of the NeVA mobile app to select the particular Assembly	2
Figure 25: Page displaying the icons to show the List of Business of the House	
Figure 26: Dispaly of the complete LOB in the mobile application	
Figure 27: Display of the pdf icon against a particular event for the Laid document	5

### **INTRODUCTION**

This document deals with the creation of the LOB (List of Business), which is the agenda for a particular day of the session. The user for the Lob creation logs into the dashboard (LOB CMS) and prepares the LOB which contains all the important events which are to take place in the House on a particular day. The created LOB is submitted to the Assembly Secretary for the final approval after which it is published on the public website for the information of the members and various other stakeholders. This LOB will be used as a reference for the Members, Ministers and other dignitaries and officials involved in the working of the House for a particular session date.

The LOB dashboard enables the user to create the list of the events with their details as well as uploading of various supporting documents. The LOB after approval has to be further enabled in the Admin's portal for its final publishing on the public site of NeVA.

The LOB thus published can be seen under the Business tab where the session and the respective dates can be selected, thus listing the LOB with the respective documents.

This User Guide explains the process involved in creation , approval and the publishing of the List of Business for the House session by the LOB user in the Secretariat through NeVA CMS.

### Introduction

This section explains the role of the List of Business (LOB) user which includes the function pertaining to the creation of the agenda for the day of the session of House which includes preparation of the entire Business covering all the events which are to take place on the particular session date. The LOB creator will prepare the entire House Business for all day of the sessions which will subsequently be approved by the Secretaries of the respective Houses. The LOB covers the events like Question Hour, Discussions, Oaths, Papers to be Laid, Obituaries, etc.

#### **Site Login Page**

The user can enter the URL <u>https://cms.neva.gov.in/</u> in the browser, which will be redirected to the login page displaying a form wherein the login credentials of the user will be entered.

The credentials comprise of the username and password as mentioned below:

#### Username\*:Admin

Password\*: \*\*\*\*\*\*\* (Already given to you) as shown in the screenshot:-

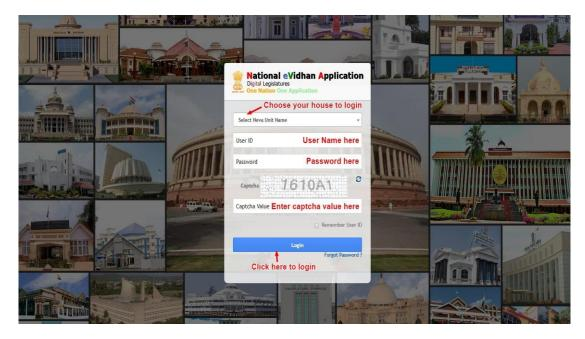


Figure 1: Displaying the Login form page

- After login with LOB user Id & password, the following 3 menu buttons will appear on the top left of the screen as follows:
  - Create
  - Pending
  - Submitted

Rife and	National e- Lok Sabha	Vidhan Applicatio	<b>N</b> Government of India		03/13/2020 12:51:38 PM	Welcome, Kamal Dutt Ve 🔻
倄 Home	> Create LOB					17TH Lok Sabha 3rd session
Create	Pending Subm	itted				
	House :	17TH Lok Sabha		Session :	THIRD SESSION	
	Session Date :	Select	T			
Enter B	usiness Item					
	Department :	Select	Y	Ministry:	Select	

Figure 2: The screenshot displaying the LOB portal

#### 1. Creation of Complete agenda with all legislative document

This feature helps the user in creating a complete list of the events about to take place in the House. It enables the user to attach various kinds of papers received from the Departments like reports, etc. and also the copy of the Bills.

#### **1.1List of business Creation**

For "**Creating**" "Agenda of the day", the user has to the click on the "**create**" button on the top left of the screen. "**Create new house Agenda**" form will be displayed as shown in the screenshot below:-

Create Pending Submitted							
House : Session Date :	17TH Lok Sabha Select	Y	Session :	THIRD SESSION			
Enter Business Item	Select	v	Ministry:	Select	Ŧ		
Department : Event Type :	Select		Minisuy.	 ▼	Attach Papers	Show Papers	
Sr.No. 1 :	1	Ÿ	Sr.No. 2 :	Select	v Sr.No. 3	: Select	Ŧ
> Business Content							
✓ Upload Paper From Local Sys	tem						
Туре :		Original			Ŧ		
File		Choose File No file chosen		Lpload			
Selected Paper :	No Paper Selected						Save
: Form to create the LO	JB						

• In the first step, the user has to select "Session Date" from the dropdown menu for making "Agenda for the particular date as shown in the screenshot below:-

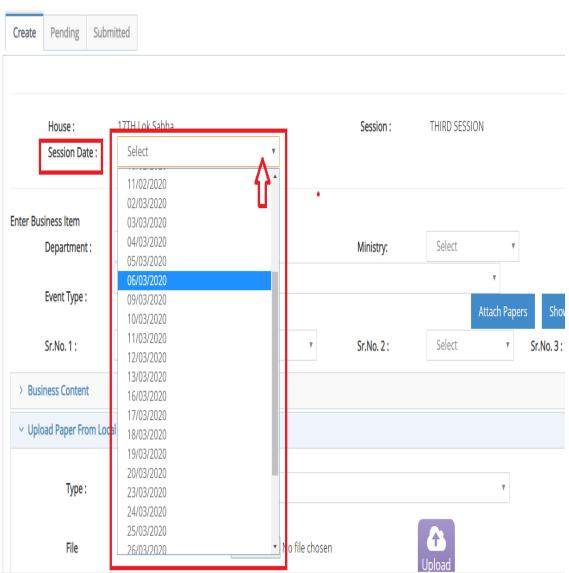


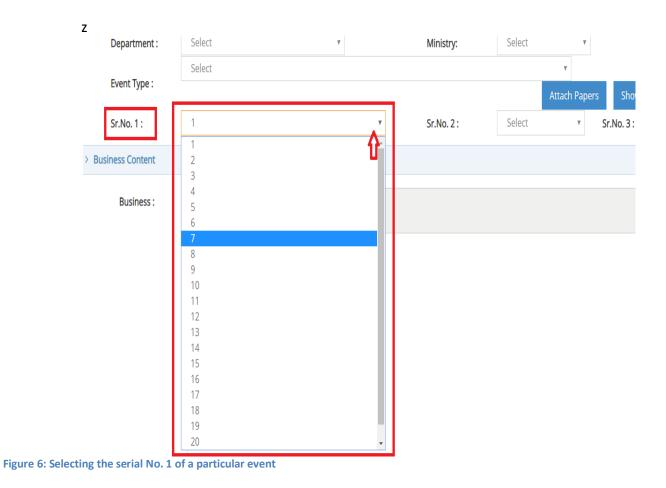
Figure 4: Selection of the session date of a particular LOB

• In the second step, the user has to select the "Event Type" from the dropdown for making "Agenda for the particular date which is shown in the screenshot below:-

Session Date :	Select	Ŧ			
Enter Business Item					
Department :	Select	Ψ	Ministry:	Select	Ŧ
	Legislative Business - Bil	ls for Introduction			×
Event Type :	REPORTS OF STANDING	COMMITTEE ON WATER RESC	URCES		$\boldsymbol{\Delta}$
Sr.No. 1 :			M THE SERVICE OF THE HOUS	E UNDER RULE 374	U
> Business Content			SUMER AFFAIRS AND PUBLIC D	ISTRIBUTION	
		TEE ON EXTERNAL AFFAIRS			
V Upload Paper From Loc	REPORT OF STANDING C		OF MEDICAL SCIENCES AT BAT	HINDA, BIBINAGAR, I	DEOGHAR AND GORAKHPUF
		ON WELFARE OF OTHER BAC	KWARD CLASSES		
Type :	MOTIONS FOR ELECTION				
	Legislative Business - Bill Motion - Motions for Wit				
			OF OTHER BACKWARD CLASS	ES	
File		f Business Advisory Committ		25	
	Reports of the House Co				
		cussion on Governor's Addre			
Selected Paper :			nportance for Short Duration (	Rule-63)	
Selected Tuper I	Documents to be laid on Ordinance Laid on the Ta				
	Ordinance Laid on the Ta	ible of the House			

Figure 5: Selection of the Event Types in the creation of LOB

• In the third Step, the user has to select "Serial No." from the dropdown for making "Sub Events" for the particular/selected event and also enter the "Content of the business" informationwhich is shown in the screenshot below:-



Information for Serial no. 1

#### Information for Serial no. 2

Sr.No. 1 :	1 <b>v Sr.No. 2:</b> (1) <b>v Sr.No. 3:</b> Sela
ess Content	Select (1)
Business :	$ \begin{array}{c} (2) \\ (3) \\ (4) \\ (4) \\ (5) \end{array} $
	QUESTIONS entered in separate list to be asked and answers gi (7) (8) (9) (10) (11) (12) (13) (14) (15) (16) (17) (18)
guro 7: Sol	lection of Serial No. 2 for an event

### List of Sub Events

Line Record :

«	1 >>					1 - 1 Of 1 Pages.
Sr.No. 1	Sr.No. 2	Sr.No. 3	Business	Paper	Pagebreak	Actions
1.			QUESTION		0	1 🖻 🦘
1.	(1)		QUESTIONS entered in separate list to be asked and answers given.			1
«	1 ×	•				1 - 1 Of 1 Pages.

#### Figure 8: Display of the event result in the list beneath the page

In the fourth Step, the user can also upload "Paper from the Local System" like bills, other papers& etc. which is shown in the screenshot below:-

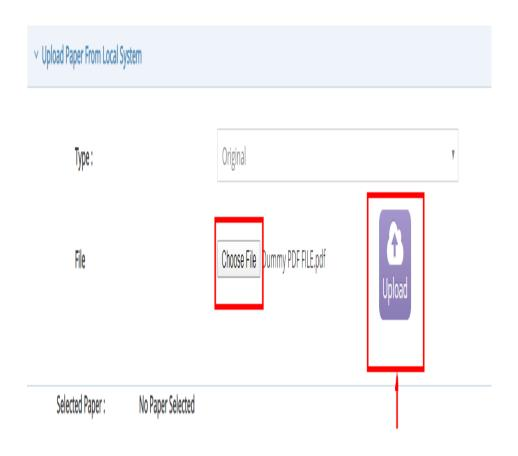


Figure 9: Attachment of the document pertaining to the event

 In the fifth and last Step, after filling all the mandatory details in the form, click on the save button to the "List of Business" of the particular day.

House : Session Date :	17TH Lok Sabha 03/04/2020 •	Session :	THIRD SESSION	
Business Item				
Department :	AGRICULTURAL RESEARCH AND EDUCATION	Ministry:	Select v	
Event Type :	STATEMENT REGARDING ORDINANCE		Attach Papers Show	/ Papers
Sr.No. 1 :	1	Sr.No. 2 :	(1) <b>v</b> Sr.No. 3: Select	Ŧ
usiness Content				
Business :	B Z U 460   20px → X 02 X 100 + 10 + 1 A + 20 + 1 Q			
		he Local System" lik	ke bills, other paper & etc. which is shown in the	screenshot
Page Break :	¥ № ‰ ( · Fourth Step, User can also upload "Paper from t	he Local System" lik	ke bills, other paper & etc. which is shown in the	screenshot

Figure 10: Clicking on the Save button to save the particular event

**1.2** List of Pending LOB The created LOB will automatically be shown in the pending list tab so as to send it further to the Secretary for approval.

In "**Pending**" menu, all the pending list of businesses will be shown in the list which is shown in the screenshot below:-

Create Pending Submitted							
Pending List Of Business :							
« 1 »							1 - 1 Of 1 Pages.
House	Session	Session Date	LOB As PDF			Actions	
17TH Lok Sabha	THIRD SESSION	03/04/2020	OriginalDoc Original	1	۵	V	
« 1 »							1 - 1 Of 1 Pages.

Figure 11: Displaying the details of the LOB in the pending list tab

• The user has to click "Tick" action button for Sending "List of business" to the Secretary for approval.



Figure 12 Clicking on the submit icon to send the LOB to the Secretary's tab

#### 1.3 Submitted "List of Business" list

In the "**Submit**" menu, all the submitted list of businesses will be shown in the list with the details of LOB like "**Submitted Date & Time**", "LOB as PDF" & "**Status**" which is also shown in the screenshot below:-

Create Pending Submitted								
		1	0					
> Submitted LOB								
« 1 2 3 4	5 > »		1	1	1	Δ.	1 - 5	Of 7 Pages
House	Session	Session Date	LOB As PDF	Submitted Date	Submitted Time	Status	,	Actions
Rajya Sabha	249th session	07/08/2019	OriginalDoc Original	07/08/2019	05:32 PM	Approved	<b>B</b> 4	LOB
Rajya Sabha	249th session	06/08/2019	OriginalDoc Original	07/08/2019	05:32 PM	Approved	<b>R</b> (	LOB

Figure 13: List showing the details of the LOB submitted in the submitted tab

### 2. Online Approval by Secretary

Now the created LOB has to be approved by the Secretary of the Assembly .Thus it is forwarded to the Secretary's dashboard for the same.

After logging in with "**Secretary**", the user has to click on the "**LOB**"  $\rightarrow$  "**Approve LOB Paper**" menu. Then go to the "**Pending**" button. After clicking on the "**Pending** "menu, all the pending "LOB" will be shown in list which is shown in the screenshot below:-

Session	Session Date	LOB As PDF	Submitted Date	Submitted Time	Actions
15th Session	03/08/2018	Original	05/02/2019	04:48 PM	
15th Session	18/07/2018	Original	23/07/2019	03:52 PM	
16th session	07/01/2019	Original	05/02/2019	04:48 PM	
	15th Session 15th Session	15th Session         03/08/2018           15th Session         18/07/2018	SessionSession DatePDF15th Session03/08/2018Original15th Session18/07/2018Original	SessionSession DatePDFDate15th Session03/08/2018Original05/02/201915th Session18/07/2018Original23/07/2019	Session         Session Date         PDF         Date         Time           15th Session         03/08/2018         Original         05/02/2019         04:48 PM           15th Session         18/07/2018         Original         23/07/2019         03:52 PM

For "**Approving**"List of Business, Secretary has to click on the "**Approve**" Action button which is shown in the screenshot below:-



Figure 15: Icon to approve the LOB listed in the Secretary's login

For "**Returning**" theList of Business, the Secretary has to click on the "**Return**" Action button which is shown in the screenshot below:-



Figure 16: Icon to return the LOB back to the LOB login by the Secretary

For "**Generating LOB for E-book**, Secretary has to click on the "**Generate LOB E-book**" Action button which is shown in the screenshot below:-




Figure 17: Icon for the generation of the LOB eBook

### 3. Digital laying of Document

#### **3.1 Paper Laid in House**

After logging in with "Admin", the User has to click on the "House Paper"  $\rightarrow$  "Paper laid in House" menu. After clicking on the "Paper laid in House" menu, the user has to select the "Date" of LOB from the dropdown and then click on the "Show Paper laid List" button which is shown in the screenshot below:-

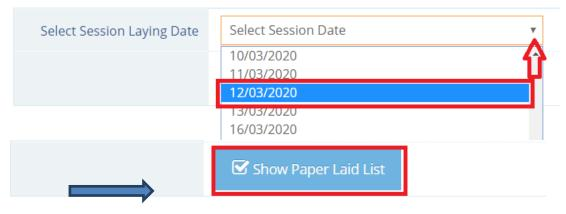


Figure 18: Selection of the laying date to show the Paper laid list in the Admin portal

After clicking on the button, it shows all the "**Paper laid**" of the selected date and then the user has to "**Tick**" the check box and then click on the "**Update Paper Laid**" button which is shown in the screenshot below:-

		Show Paper Laid List		
Serial No.	Туре	Subject	File	Ľ
		Starred Questions :	Tick che	the ckbox
1	Starred Q.	41( e-Commerce Policy )		
2	Starred Q.	42( Indo-US Industrial Security Agreement )		
3	Starred Q.	43( SDG India Index )		
4	Starred Q.	44( Linking Social Media Profiles with Aadhaar Number )		
5	Starred Q.	45( Free Holding of Properties in Cantonments )		
6	Starred Q.	46( Canteen Stores Department )		
7	Starred Q.	47( Product Patent of Various Medicines )		
8	Starred Q.	48( Railway Lines in Uttarakhand )		
9	Starred Q.	49( Misuse of Aadhaar Data )		
10	Starred Q.	50( Heritage Stations )		
		LEGISLATIVE BUSINESS		
.1		Bill to be introduced		
.1.1		BILL- <b>The Direct Tax Vivad Se Vishwas Bill, 2020</b> SHRIMATI NIRMALA SITHARAMAN to move for leave to introduce a Bill to provide for resolution of disputed tax and for matters connected therewith or incidental thereto.		
		MATTERS UNDER RULE 377		
		MOTION OF THANKS ON THE PRESIDENT'S ADDRESS		
.1		FURTHER CONSIDERATION of the following motion moved by Shri Parvesh Sahib Singh Verma and seconded by Shri Ram Kripal Yadav on 3 rd February, 2020, namely:- "That an Address be presented to the President in the following terms:- 'That the Members of the Lok Sabha assembled in this Session are deeply grateful to the President for the Address which he has been pleased to deliver to both Houses of Parliament assembled together on January 31, 2020." [ALSO further consideration of amendments (Printed on separate lists) moved on 3 rd February, 2020.		



#### Figure 19: Tick the check boxes to show the respective events for the selected date

#### 3.2 Transfer Files for House

After logging in with "Admin", User has to click on the "House Paper" → "Transfer Files for House" menu. After clicking on the "Transfer Files for House" menu, the user has to select the "Date" of LOB from the dropdown and then click on the "Show Paper laid List" button which is shown in the screenshot below:-

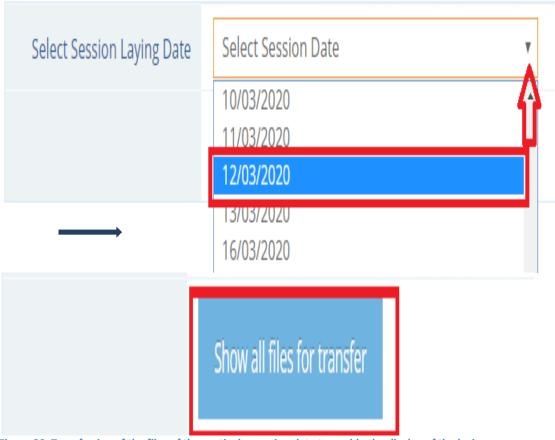


Figure 20: Transferring of the files of the particular session date to enable the display of the laying documents of that session date

After clicking on the button, it shows all the "**All Files for Transfer**" of the selected date and then the user has to "**Tick**" the check box and then click on the "**Update Paper Laid**" button which is shown in the screenshot below:-

		Show Paper Laid List		
Serial No.	Туре	Subject	File	V
		Starred Questions :	Tick t chec	
1	Starred Q.	41( e-Commerce Policy )		
2	Starred Q.	42( Indo-US Industrial Security Agreement )		
3	Starred Q.	43( SDG India Index )		
4	Starred Q.	44( Linking Social Media Profiles with Aadhaar Number )		
5	Starred Q.	45( Free Holding of Properties in Cantonments )		
6	Starred Q.	46( Canteen Stores Department )		
7	Starred Q.	47( Product Patent of Various Medicines )		
8	Starred Q.	48( Railway Lines in Uttarakhand )		
9	Starred Q.	49( Misuse of Aadhaar Data )		
10	Starred Q.	50( Heritage Stations )		

Figure 21: Click on the button to transfer the files to the House for display in the public domain

# 4. Access to agenda on the public site as well as on mobile application

#### 4.1 Public site overview for List of Business

The user has to go to the "**Business**" Tab,  $\rightarrow$  "**List of Business**" menu button and then select date from the dropdown for getting the "**Agenda of the day**" which is shown in the screenshot below:-

Lok Sabha लोकस HOUSE OF THE PEOPLE				THUTTER	
TODAY BUSINESS	QUESTIONS LEGISLATIC	N COMMITTEE	мемве	RS DIGITAL LIBRARY	NMA
ONTACTS					
usiness				Q	
donneoo				Select	
	8 7			03/Apr/2020	
List of LOB PDF Starred	Unstarred Govt. Bills• Papers-	Committee Bulletin I	Bulletin	02/Apr/2020	
Business Questions	Questions	Reports	126202020011	01/Apr/2020	
Houses				31/Mar/2020	
				30/Mar/2020	
Select House	Select Session THIRD SESSION			C.L.	
	THIRD SESSION			Select	

#### Figure 22: Public site to display the House Business for the particular day of the session

	TODAY	BUSINESS	QUESTIONS	LEGISLATION	COMMITTEE	MEMBERS	DIGITAL LIBRARY	CONTACTS	NÀ
Busin	iess								
List ( Busin	of LOB F		Unstarred Questions	ی Govt. Bills∙ Papers-L	aid Committee Reports	~	lletin II Daily Synopsis	Verbatim Debates	Rotation o Ministries
Hous	ses								
Select	t House			Select Session			Session Dates		
17TH	H Lok Sabha			* THIRD SESSION			▼ 10/Feb/2020		Ψ.
iow :	25 <b>v</b> entrie	5						Search:	
	25 <b>v</b> entrie Subject	5						Search:	♦ Pdf
Events		5						Search:	Pdf       Not       Laid
Event <b>\$</b> 1	Subject QUESTIONS		: list to be asked and	l answers given				Search:	Not
Events 1 1.1	QUESTIONS			answers given				Search:	Laid Not
ivent∳ 1 1.1 2	Subject QUESTIONS QUESTIONS PAPERS TO	entered in separate	BLE	l answers given				Search:	Not Laid Not Laid Not
	Subject QUESTIONS QUESTIONS PAPERS TO I Following MI SHRI RAJ NA	entered in separate <b>E LAID ON THE TA</b> nisters to lay papers <b>TH SINGH</b> to lay on	BLE s on the Table:-	ch of the following paper	s (Hindi and English ve	ersions):- (1) Detailed	I Demands for Grants of th	Search:	Not Laid Not Laid Not Laid Not Laid

<ul> <li>21.21 SHRI RATTAN LAL KATARIA to lay on the Table a copy of the Detailed Demands for Grants (Hindi and English versions) of the Department of Drinking W Ministry of Jal Shakti for the year 2020-2021.</li> <li>21.22 SUSHRI DEBASREE CHAUDHURI to lay on the Table: (1) (i) A copy of the Annual Report (Hindi and English versions) of the National Commission for Prot Delhi, for the year 2018-2019, alongwith Audited Accounts. (ii) A copy of the Review (Hindi and English versions) by the Government of the working of the Protection of Child Rights, New Delhi, for the year 2018-2019, along with Audited Accounts. (ii) A copy of the Review (Hindi and English versions) by the Government of the working of the Protection of Child Rights, New Delhi, for the year 2018-2019. (2) (i) A copy of the Review (Hindi and English versions) by the Government of the working of the Central Adoption Resc for the year 2018-2019, along with Audited Accounts. (ii) A copy of the Review (Hindi and English versions) by the Government of the working of the Central Adoption Resc for the year 2018-2019, along with Audited Accounts. (ii) A copy of the Review (Hindi and English versions) by the Government of the working of the Central Adoption Resc for the year 2018-2019, along with Audited Accounts. (ii) A copy of the Review (Hindi and English versions) by the Government of the working of the Central Adoption Resc (1), A copy of the Review (Hindi and English versions) by the Government of the working of the Central Adoption Resc (1), A copy of the Review (Hindi and English versions) by the Government of the working of the Central Adoption Resc (1), A copy of the Review (Hindi and English versions) by the Government of the working of the Central Adoption Resc (1), A copy of the National Institute of Public Cooperation and Child Development, New Delhi, for the year 2018-2019, (3) Statement (Hindi and English versions) by the Government of the working of the Childline India Foundation, Mumbai, for the year 2018-2019, along with Audited A</li></ul>		
Delhi, for the year 2018-2019, alongwith Audited Accounts. (ii) A copy of the Review (Hindi and English versions) by the Government of the working of the Protection of Child Rights, New Delhi, for the year 2018-2019. (2) (i) A copy of the Annual Report (Hindi and English versions) by the Government of the working of the for the year 2018-2019, along with Audited Accounts. (ii) A copy of the Review (Hindi and English versions) by the Government of the working of the Central Authority, New Delhi, for the year 2018-2019. (3) Statement (Hindi and English versions) showing reasons for delay in laying the papers mentioned at (2). Annual Report (Hindi and English versions) of the National Institute of Public Cooperation and Child Development, New Delhi, for the year 2018-2019. (3) Statement (Hindi and English versions) showing reasons for delay in laying the papers mentioned at (2). Annual Report (Hindi and English versions) of the National Institute of Public Cooperation and Child Development, New Delhi, for the year 2018-2019. (a) (ii) A copy of the Review (Hindi and English versions) by the Government of the working of the National Institute of Public Cooperation and Child Develop year 2018-2019. (5) Statement (Hindi and English versions) showing reasons for delay in laying the papers mentioned at (4) above. (6) (i) A copy of the Annue English versions) of the Childline India Foundation, Mumbai, for the year 2018-2019. (7) Statement (Hindi and English versions) showing reasons Government of the working of the Childline India Foundation, Mumbai, for the year 2018-2019. (7) Statement (Hindi and English versions) showing reasons for the year 2018-2019. (7) Statement (Hindi and English versions) showing reasons for the year 2018-2019. (7) Statement (Hindi and English versions) showing reasons for the year 2018-2019. (7) Statement (Hindi and English versions) showing reasons for the year 2018-2019. (7) Statement (Hindi and English versions) showing reasons for the year 2018-2019. (7) Statement (Hindi and E	ng Water and Sanitation,	Not Laid
papers mentioned at (6) above. (8) (i) A copy of the Annual Report (Hindi and English versions) of the Central Social Welfare Board, New Delhi, for the yea Audited Accounts. (ii) A copy of the Review (Hindi and English versions) by the Government of the working 31 of the Central Social Welfare Board, New De (9) Statement (Hindi and English versions) showing reasons for delay in laying the papers mentioned at (8) above. (10) A copy of the following papers (Hir under Section 14 of the National Commission for Women Act, 1990:- (i) Annual Report of the National Commission for Women, New Delhi, for the year 20 Audited Accounts. (ii) A copy of the Review (Hindi and English versions) by the Government of the working of the National Commission for Women, New D 2019. (11) Statement (Hindi and English versions) showing reasons for delay in laying the papers mentioned at (10) above.	f the National Commission for Resource Authority, New Delhi, Central Adoption Resource t (2) above. (4) (i) A copy of the 9, alongwith Audited Accounts. relopment, New Delhi, for the e Annual Report (Hindi and d English versions) by the easons for delay in laying the e year 2018-2019, alongwith ew Delhi, for the year 2018-2019. s (Hindi and English versions) ear 2018- 2019, alongwith	Not Laid

Figure 23: Display of LOB in the public portal in the format of the events list

#### 4.2 MobileApplication Overview for List of Business

Firstly,the user has to select "Legislative Assembly/Council" in NeVA mobile application:-



Figure 24: Home page of the NeVA mobile app to select the particular Assembly

Then the user has to click on the "List of Business" icon on the mobile application and then select date from the dropdown for getting the **"Agenda of the day**" which is shown in the screenshot below:-

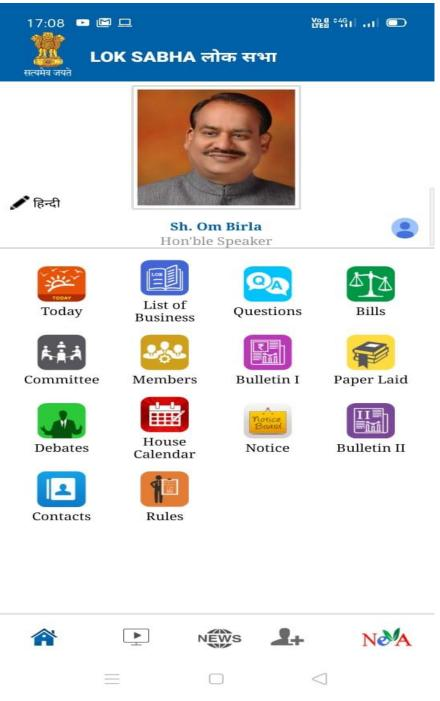
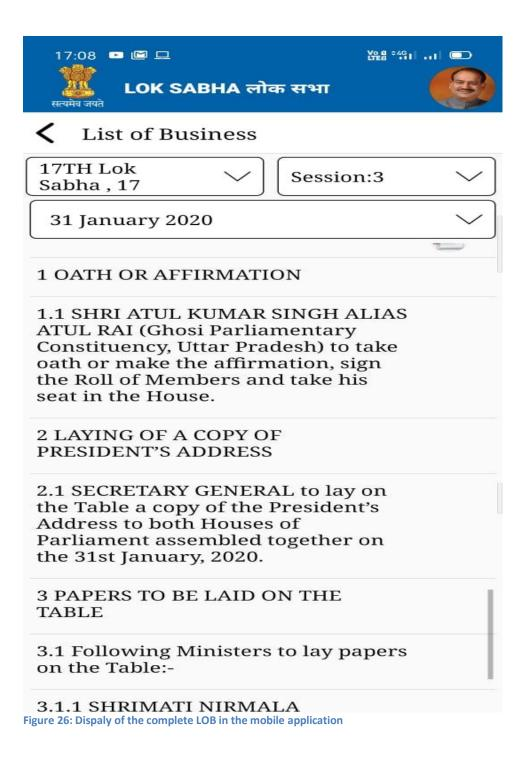


Figure 25: Page displaying the icons to show the List of Business of the House

After selecting the date from the dropdown, "Agenda of the Day" will be shown which is shown in the screenshot below:-



# 5. Publishing of document after the Document is laid in the House

Â	TODAY	BUSINESS	QUESTIONS	LEGISLATION	Committee	MEMBERS	DIGITAL LIBRARY	CONTACTS	Ne	A
Busin	ess		•							
List of Busine	of LOB	PDF Starred Question		Ø       Govt. Bills•	aid Committee Reports		lletin II Daily Synopsis	Image: Constraint of the second se	Rotation Ministri	_
Hous	ies									
	: House I Lok Sabha			Select Session THIRD SESSION			Session Dates T0/Feb/2020		•	]
how	25 ▼ entri	es						Search:		
Event	Subject								🕈 Pdf	\$
1	QUESTION	S							Not Laid	
1.1	QUESTION	<b>S</b> entered in separat	e list to be asked and	answers given					Not Laid	
2	PAPERS TO	) BE LAID ON THE T/	ABLE						Not Laid	
2.1	Following	linisters to lay paper	rs on the Table:-						Not Laid	
2.1.1			n the Table a copy eac s Estimates for the yea		s (Hindi and English v	rersions):- (1) Detailed	Demands for Grants of the	Ministry of Defence for the yea	ar Not Laid	
2.1.2		ENDRA SINGH TOM		a copy of the Detailed D	emands for Grants (H	lindi and English versi	ons) of the Ministry of Rura	l Development for the year 202	0- Not	Not
8	THE U	NION BUDGET								Not Laid
8.1	FURTH	IER GENERAL DISCU	ISSION on the Union	Budget for 2020-2021.						Not Laid
9	LEGISL	ATIVE BUSINESS								Not Laid
9.1	Bill for	consideration and p	bassing							Not Laid
9.1		ATI NIRMALA SITH eration.	ARAMAN to move the	at the Bill to provide for	resolution of dispute	d tax and for matters		cidental thereto, be taken into	_	), PD
Show	ing 26 to 42 c	of 42 entries						Previous	1 2	Ne

Figure 27: Display of the pdf icon against a particular event for the Laid document

### For any feedback/comments

Please write to NeVA CPMU Cell 109-110 Parliament House Annexe Sansad Marg, New Delhi-110001 Email: helpdesk-neva@gov.in Phone: 011-23034109